


RGS-PR9000 Series



Industrial Layer-3 IEC 61850-3 modular rack mount managed Gigabit Ethernet switch with 4 slots

- Designed for power substation / Railway application and fully compliant with the requirement of IEC 61850-3 and IEEE 1613
- Modular designed makes network planning easy
- Supports Layer 3 static routing, RIP and VRRP function
- Supports O-Ring (recovery time < 30ms over 250 units of connection) and MSTP (RSTP/STP compatible) for Ethernet Redundancy
- Open-Ring support the other vendor's ring technology in open architecture
- O-Chain allow multiple redundant network rings
- Supports standard IEC 62439-2 MRP (Media Redundancy Protocol) function
- Supports IEEE 1588v2 clock Synchronization
- Supports IPV6 new internet protocol version
- Supports Modbus TCP protocol
- VLAN unaware : Supports priority-tagged frames to be received by specific IEDs
- Provided HTTPS/SSH protocol to enhance network security
- Supports IEEE 802.3az Energy-Efficient Ethernet
- Supports SMTP client and NTP server protocol
- Supports IP-based bandwidth management
- Supports application-based QoS management
- Supports Device Binding security function
- Supports DOS/DDOS auto prevention
- IGMP v2/v3 (IGMP snooping support) for filtering multicast traffic
- Supports SNMP v1/v2c/v3 & RMON & 802.1Q VLAN Network Management
- Supports port mirror function to monitor port data
- Support ACL, TACACS+ and 802.1x User Authentication for security
- Supports 9.6K Bytes Jumbo Frame
- Multiple notification for warning of unexpected event
- Web-based ,Telnet, Console (CLI), and Windows utility (Open-Vision) configuration
- Support LLDP Protocol
- Support DBU-01 backup unit device to quickly backup/restore configuration
- Supports redundant power inputs with optional voltage range
- 19 inches rack mountable design



















Introduction

RGS-PR9000 is Layer-3 modular managed redundant ring Ethernet switch with 4 slots. The switch is designed for power substation application and rolling stock application, fully compliant with the requirement of IEC 61850-3 and IEEE 1613. With completely support of Ethernet Redundancy protocol, O-Ring (recovery time < 30ms over 250 units of connection) and

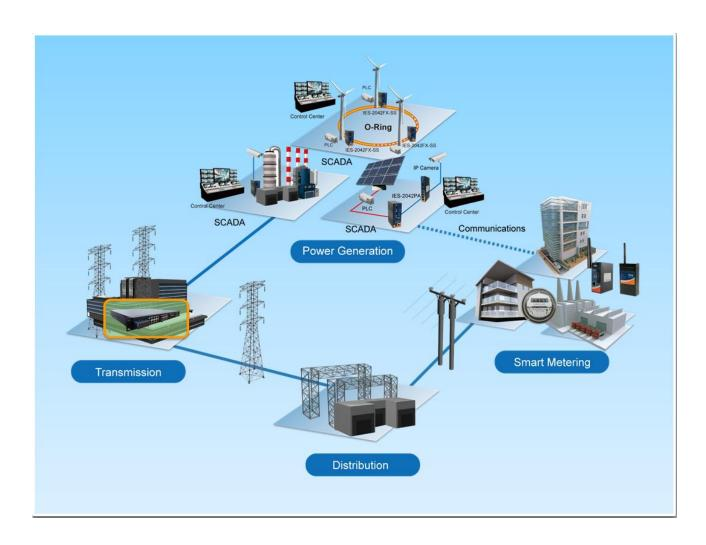






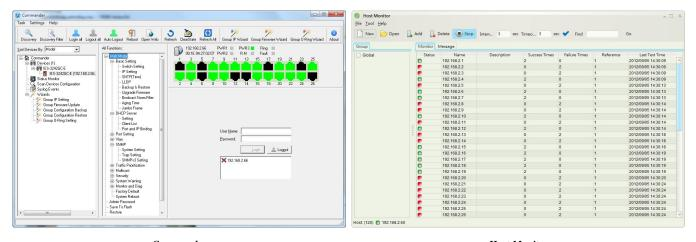
MSTP (RSTP/STP compatible) can protect your mission-critical applications from network interruptions or temporary malfunctions with its fast recovery technology. And support wide operating temperature from -40 $^{\circ}$ C to 85 $^{\circ}$ C (If use 10G SFP module then operating temperature is -20 $^{\circ}$ C \sim 60 $^{\circ}$ C). RGS-PR9000 can also be managed centralized and convenient by Open-Vision, Except the Web-based interface, Telnet and console (CLI) configuration. Therefore, the switch is one of the most reliable choice for highly-managed and Fiber Ethernet power substation and rolling stock application.

- O-Ring: O-Ring is ORing's proprietary redundant ring technology, with recovery time of less 30 milliseconds and up to 250 nodes. The O-Ring redundant ring technology can protect mission-critical application from network interruptions or temporary malfunction with its fast recover technology.
- Open-Ring: Open-Ring is an enhanced redundant technology that makes ORing's switches compatible with other
 vendor's proprietary redundant ring technologies. It enables ORing's switches to form a single ring with other
 vendor's switch. In cases where the ring is setup using proprietary technology, ORing offers a compatibility service
 where ORing can make its switches compatible with your particular network requirements.
- O-Chain: O-Chain is the revolutionary network redundancy technology that provides the add-on network redundancy topology for any backbone network, O-Chain allows multiple redundant network rings of different redundancy protocols to join and function together as a larger and more robust compound network topology. O-Chain providing ease-of-use while maximizing fault-recovery swiftness, flexibility, compatibility, and cost-effectiveness in one set of network redundancy topology.
- MRP: Media Redundancy Protocol (MRP) is a data network protocol standardized by the IEC 62439-2. It allows
 rings of Ethernet switches to overcome any single failure with recovery time much faster than achievable with
 Spanning Tree Protocol.
- IP-based Bandwidth Management: The switch provide advanced IP-based bandwidth management which can limit the maximum bandwidth for each IP device. User can configure IP camera and NVR with more bandwidth and limit other device bandwidth.
- <u>Application-Based QoS</u>: The switch also support application-based QoS. Application-based QoS can set highest priority for data stream according to TCP/UDP port number.
- <u>Device Binding Function</u>: ORing special Device Binding function can only permit allowed IP address with MAC address to access the network. Hacker cannot access the IP surveillance network without permission. It can avoid hacker from stealing video privacy data and attacking IP camera, NVR and controllers.
- Advanced DOS/DDOS Auto Prevention: The switch also provided advanced DOS/DDOS auto prevention. If there is any IP flow become big in short time, the switch will lock the source IP address for certain time to prevent the attack. It's hardware based prevention so it can prevent DOS/DDOS attack immediately and completely.
- Modbus TCP: This is a Modbus variant used for communications over TCP/IP networks.
- IEEE 802.3az Energy-Efficient Ethernet: This is a set of enhancements to the twisted-pair and backplane Ethernet family of networking standards that will allow for less power consumption during periods of low data activity. The intention was to reduce power consumption by 50% or more.
- <u>IEEE 1588V2 Technology</u>: The IEEE 1588V2 technology can fulfill precision time synchronization requirements for protection and control applications.
- Modular Designed: Modular designed can makes network planning easy and allow greater flexibility by letting you install other Ethernet/Optical fiber modular.

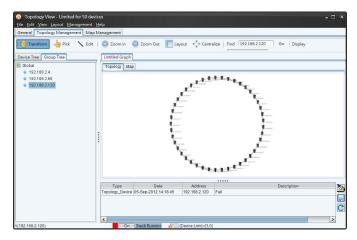


Open-Vision

ORing's switches are intelligent switches. Different from other traditional redundant switches, ORing provides a set of Windows utility (Open-Vision) for user to manage and monitor all of industrial Ethernet switches on the industrial network.



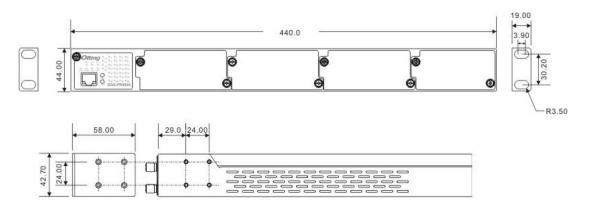
Commander Host Monitor



Topology View

Dimension





Specifications

ORing Switch Model	RGS-PR9000-LV	RGS-PR9000-HV
Physical Ports		
Slot Number	4 (up to 3 slots for 8x1G ports and 1 slot for 4x10G port)	
Technology		
	IEEE 802.3 for 10Base-T	
	IEEE 802.3u for 100Base-TX and 100Base-FX	
	IEEE 802.3ab for 1000Base-T	
	IEEE 802.z for 1000Base-X	
	IEEE 802.3ae for 10Gigabit Ethernet	
Eth court of Chandrada	IEEE 802.3x for Flow control	,
Ethernet Standards	IEEE 802.3ad for LACP (Link Aggregation Control Protocol IEEE 802.1p for COS (Class of Service))
	IEEE 802.1Q for VLAN Tagging	
	IEEE 802.1w for RSTP (Rapid Spanning Tree Protocol)	
	IEEE 802.1s for MSTP (Multiple Spanning Tree Protocol)	
	IEEE 802.1x for Authentication	
	IEEE 802.1AB for LLDP (Link Layer Discovery Protocol)	
MAC Table	32k	
Packet Buffer	32Mbits	
Flash Memory	128Mbits	
DRAM Size	1Gbits	
Jumbo frame	Up to 9.6K Bytes	
Priority Queues	8	
Processing	Store-and-Forward	
	Switching latency: 7 us Switching bandwidth: 128Gbps	
Switch Properties	Max. Number of Available VLANs: 256	
Switch Properties	IGMP multicast groups: 128 for each VLAN	
	Port rate limiting: User Define	
	Device Binding security feature	
	Enable/disable ports, MAC based port security	
	Port based network access control (802.1x)	
	Single 802.1x and Multiple 802.1x	
	MAC-based authentication	
	QoS assignment	
	Guest VLAN MAC address limit	
Security Features	TACACS+	
	VLAN (802.1Q) to segregate and secure network traffic	
	Radius centralized password management	
	SNMPv3 encrypted authentication and access security	
	Https / SSH enhance network security	
	Web and CLI authentication and authorization	
	Authorization (15 levels)	
	IP source guard	
	Hardware routing, RIP and static routing	
	IEEE 1588v2 clock synchronization IEEE 802.1D Bridge, auto MAC address learning/aging and	MAC addrass (static)
	Multiple Registration Protocol (MRP)	in white dataless (statie)
	MSTP (RSTP/STP compatible)	
	Redundant Ring (O-Ring) with recovery time less than 30n	ms over 250 units
Software Features	TOS/Diffserv supported	
	Quality of Service (802.1p) for real-time traffic	
	VLAN (802.1Q) with VLAN tagging	
	IGMP v2/v3 Snooping	
	IP-based bandwidth management	
	Application-based QoS management DOS/DDOS auto prevention	
	Port configuration, status, statistics, monitoring, security	
	DHCP Server/Client	
	DHCP Relay	
	Modbus TCP	
	DNS client proxy	
	SMTP Client	

	NTP server		
	O-Ring		
	Open-Ring		
Network Redundancy	O-Chain		
	MRP		
	MSTP (RSTP/STP compatible)		
RS-232 Serial Console Port	RS-232 in RJ-45 connector with console cable. 11520	Obps, 8, N, 1	
LED Indicators			
System Ready Indicator (PWR)	Green: Indicates that the system ready. The LED is b	olinking when the system is upgrading firmware	
Power Indicator (PWR1 / PWR2)	Green: Power LED x 2		
Ring Master Indicator (R.M.)	Green: Indicates that the system is operating in O-Ring Master mode		
O-Ring Indicator (Ring)	Green: Indicates that the system operating in O-Ring mode Green Blinking: Indicates that the Ring is broken.		
Fault Indicator (Fault)	Amber : Indicate unexpected event occurred		
Reset To Default Running Indicator (DEF)	Green : System resets to default configuration		
Supervisor Login Indicator (RMT)	Green : System is accessed remotely		
	Link/Act(LINK) / Speed(SPD) / Duplex(FDX) / Remote	(RMT) green LED indicator x 4	
Cmart I ED Dianlay ayatam	Mode select Button (MODE): Link/Act(LINK) / Speed(SPD) / Duplex(FDX) / Remote (RMT) mode select		
Smart LED Display system	button		
	Port 1 ~ 28 Link/Act(LK/ACT) LED show: Green x 28		
Fault Contact			
Relay	Relay output to carry capacity of 1A at 24VDC		
Power			
Redundant power input modular	Dual 24/48VDC (20~72VDC) power inputs at terminal	Dual 88~264VAC / 100~370VDC power inputs at	
Redundant power input modular	block	terminal block	
Power consumption (Typ.)	46Watts max.	43.5Watts max.	
Overload current protection	Present		
Physical Characteristic			
Enclosure	19 inches rack mountable		
Weight (g)	6450g	6600g	
Dimension (W x D x H)	440 (W) x 325 (D) x 44 (H) mm (17.32x12.8x1.73 inch)		
Environmental			
Storage Temperature	-40 to 85°C (-40 to 185°F)		
	10G SFP+ module absent : -40 to 85°C (-40 to 185°F)		
Operating Temperature	10G SFP+ module used: -20 to 60 °C (-4 to 140°F)		
Operating Humidity	5% to 95% Non-condensing		
Regulatory Approvals			
Power Automation	IEC 61850-3, IEEE 1613		
EMI	FCC Part 15, CISPR (EN55022) class A, EN50155 (EN5	0121-3-2, EN55011, EN50121-4)	
	EN61000-4-2 (ESD)		
EMS	EN61000-4-3 (RS),		
	EN61000-4-4 (EFT),		
	EN61000-4-5 (Surge),		
	EN61000-4-6 (CS),		
	EN61000-4-8,		
	EN61000-4-11		
Warranty	5 years		

Ordering Information

	Model Name	Description
Available —	RGS-PR9000-LV	Industrial Layer-3 IEC 61850-3 modular rack mount managed Gigabit Ethernet switch with 4
		slots, low-voltage power input
Model	RGS-PR9000-HV US	Industrial Layer-3 IEC 61850-3 modular rack mount managed Gigabit Ethernet switch with 4
		slots, high-voltage power input, US power cord
	RGS-PR9000-HV UK	Industrial Layer-3 IEC 61850-3 modular rack mount managed Gigabit Ethernet switch with 4
	NGG I NGGG III _GN	slots, high-voltage power input, UK power cord
RGS-PR90	RGS-PR9000-HV EU	Industrial Layer-3 IEC 61850-3 modular rack mount managed Gigabit Ethernet switch with 4
		slots, high-voltage power input, EU power cord

Packing List

RGS-PR9000 x 1

ORing Tool CD x 1

Quick Installation Guide x 1

Rack-mount Kit x 1

• Console Cable x 1

Optional Accessories

• Open-Vision M500 : Powerful Network Management Windows Utility Suit, 500 IP devices

• SFP100 series : 100Mbps SFP optical transceiver

SFP 1G series : 1Gbps SFP optical transceiver

SFP 10G series : 10Gbps SFP optical transceiver

DR-75 series : 75 Watts DIN-Rail power supply

DR-120 series : 120 Watts DIN-Rail power supply

DBU-01 : backup unit device

Optional Module



For 10G slot:

SWM-02GP+_4

Industrial 2-port 10G SFP+ module with 2x10GBase-X, SFP+ socket



For 10G slot:

SWM-04GP+_4

Industrial 4-port 10G SFP+ module with 4x10GBase-X SFP+ ports



For 1G slot:

SWM-80GT

Industrial 8-port Gigabit Ethernet switch module with 8x10/100/1000Base-T(X) ports



For 1G slot:

SWM-08GP

Industrial 8-port Gigabit fiber module with 8x100/1000Base-X, SFP socket



For 1G slot:

SWM-04GF-MM/SS-SC

Industrial 4-port Gigabit fiber module with 4x1000Base-FX SC Fiber ports



For 1G slot:

SWM-04FX-MM/SS-SC

Industrial 4-port fiber module with 4x100Base-FX SC Fiber ports



For 1G slot:

SWM-04GF-MM/SS-ST

Industrial 4-port Gigabit fiber module with 4x1000Base-FX ST Fiber ports



For 1G slot:

SWM-04FX-MM/SS-ST

Industrial 4-port fiber module with 4x100Base-FX ST Fiber ports



For 1G slot:

SWM-04GF-MM/SS-LC

Industrial 4-port Gigabit fiber module with 4x1000Base-FX LC Fiber ports



For 1G slot:

SWM-04FX-MM/SS-LC

Industrial 4-port fiber module with 4x100Base-FX LC Fiber ports