# **IGPS-9842GTP Series**

Industrial 14-port managed Gigabit PoE Ethernet switch with 8x10/100/1000Base-T(X) P.S.E. and 4x10/100/1000Base-T(X) and 2x100/1000Base-X, SFP socket

### **Features**

- Leading EN50155-compliant Ethernet switch for rolling stock application
- Supports **O-Ring** (recovery time < 30ms over 250 units of connection) and MSTP(RSTP/STP compatible) for Ethernet Redundancy
- **Open-Ring** support the other vendor's ring technology in open architecture
- **O-Chain** allow multiple redundant network rings
- Support standard IEC 62439-2 MRP (Media Redundancy Protocol) function
- Supports IEEE 802.3at compliant PoE with maximum 30Watts per port
- Supports PoE scheduled configuration and PoE auto-ping check function
- Advanced PoE power boost technology to support dual 24VDC power inputs
- Support IEEE 1588v2 clock Synchronization
- Supports IPV6 new internet protocol version
- Support Modbus TCP protocol
- Provided HTTPS/SSH protocol to enhance network security
- Support IEEE 802.3az Energy-Efficient Ethernet technology
- Supports SMTP client
- Supports IP-based bandwidth management
- Supports application-based QoS management
- Supports Device Binding security function
- Supports DOS/DDOS auto prevention
- IGMP v2/v3 (IGMP snooping support) for filtering multicast traffic
- Supports SNMP v1/v2c/v3 & RMON & 802.1Q VLAN Network Management
- Support ACL, TACACS+ and 802.1x User Authentication for security
- Supports 9.6K Bytes Jumbo Frame
- Multiple notification for warning of unexpected event
- Web-based ,Telnet, Console (CLI), and Windows utility (Open-Vision) configuration
- Support LLDP Protocol
- Support hardware watch dog function
- Included onboard buzzer for warning alarm
- Support loop quard to solve Ethernet loop issue
- Support serial console backup unit to backup configuration
- Support serial console backup unit to backup configuration
- Rigid IP-30 housing design
- DIN-Rail and wall mounting enabled





















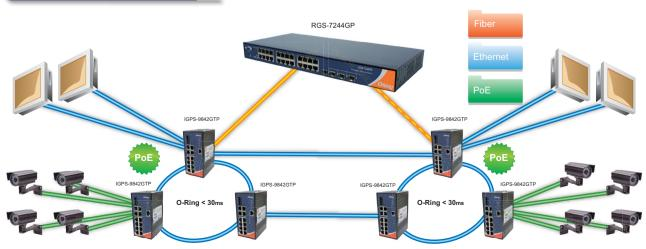


### Introduction

ORing's managed Ethernet switches are designed for industrial applications, such as rolling stock, vehicle, and railway applications. IGPS-9842GTP is managed redundant ring PoE Ethernet switch with 8x10/100/1000Base-T(X) P.S.E. ports and 4x10/100/1000Base-T(X) copper ports and 2x100/1000Base-X SFP ports which is compliant with EN50155 request. With completely support of Ethernet Redundancy protocol, **O-Ring** (recovery time < 30ms over 250 units of connection) Open-Ring, O-Chain, MRP and MSTP (RSTP/STP compatible) can protect your mission-critical applications from network interruptions or temporary malfunctions with its fast recovery technology. IGPS-9842GTP also support Power over Ethernet, a system to transmit electrical power up to **30 watts (total 120watts max.)**, along with data, to remote devices over standard twisted-pair cable in an Ethernet network. Each IGPS-9842GTP switch has 8x10/100/1000Base-T(X) P.S.E. (Power Sourcing Equipment) ports. P.S.E. is a device (switch or hub for instance) that will provide power in a PoE connection. And support wide operating temperature from -40 to 70°C. IGPS-9842GTP can also be managed centralized and convenient by Open-Vision, Except the Web-based interface, Telnet and console (CLI) configuration. Therefore, the switch is one of the most reliable choices for rolling stock and highly-managed Ethernet application.

- **O-Ring**: O-Ring is ORing's proprietary redundant ring technology, with recovery time of less 30 milliseconds and up to 250 nodes. The O-Ring redundant ring technology can protect mission-critical application from network interruptions or temporary malfunction with its fast recover technology.
- **Open-Ring**: Open-Ring is an enhanced redundant technology that makes ORing's switches compatible with other vendor's proprietary redundant ring technologies. It enables ORing's switches to form a single ring with other vendor's switch. In cases where the ring is setup using proprietary technology. ORing offers a compatibility service where ORing can make its switches compatible with your particular network requirements.
- **O-Chain**: O-Chain is the revolutionary network redundancy technology that provides the add-on network redundancy topology for any backbone network, O-Chain allows multiple redundant network rings of different redundancy protocols to join and function together as a larger and more robust compound network topology. O-Chain providing ease-of-use while maximizing fault-recovery swiftness, flexibility, compatibility, and cost-effectiveness in one set of network redundancy topology.
- **MRP**: Media Redundancy Protocol (MRP) is a data network protocol standardized by the IEC 62439-2. It allows rings of Ethernet switches to overcome any single failure with recovery time much faster than achievable with Spanning Tree Protocol.
- **IP-based Bandwidth Management**: The switch provide advanced IP-based bandwidth management which can limit the maximum bandwidth for each IP device. User can configure IP camera and NVR with more bandwidth and limit other device bandwidth.
- **Application-Based QoS**: The switch also support application-based QoS. Application-based QoS can set highest priority for data stream according to TCP/UDP port number.
- **Device Binding Function**: ORing special Device Binding function can only permit allowed IP address with MAC address to access the network. Hacker cannot access the IP surveillance network without permission. It can avoid hacker from stealing video privacy data and attacking IP camera, NVR and controllers.
- Advanced DOS/DDOS Auto Prevention: The switch also provided advanced DOS/DDOS auto prevention. If there is any IP flow become big in short time, the switch will lock the source IP address for certain time to prevent the attack. It's hardware based prevention so it can prevent DOS/DDOS attack immediately and completely.
- **IEEE 1588v2 Technology**: The IEEE 1588v2 technology can fulfill precision time synchronization requirements for protection and control applications.
- **Modbus TCP**: This is a Modbus variant used for communications over TCP/IP networks.
- **IEEE 802.3az Energy-Efficient Ethernet**: This is a set of enhancements to the twisted-pair and backplane Ethernet family of networking standards that will allow for less power consumption during periods of low data activity. The intention was to reduce power consumption by 50% or more.

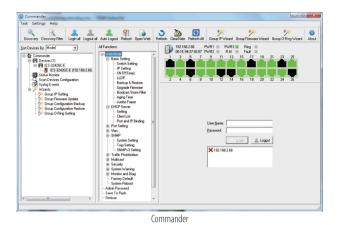
## **Practical Operation**



Fiber Network Connection

## **Open-Vision**

ORing's switches are intelligent switches. Different from other traditional redundant switches, ORing provides a set of Windows utility (Open-Vision) for user to manage and monitor all of industrial Ethernet switches on the industrial network.





Topology View - Limited for 50 devices

Pie - Gif - Vew - Limited for 50 devices

Pie - Gif - Vew - Limited for 50 devices

Pie - Gif - Vew - Limited for 50 devices

Pie - Gif - Vew - Limited for 50 devices

Pie - Gif - Vew - Limited for 50 devices

Pie - Gif - Vew - Limited for 50 devices

Pie - Gif - Vew - Limited for 50 devices

Pie - Gif - Vew - Limited for 50 devices

Pie - Gif - Vew - Limited for 50 devices

Pie - Gif - Vew - Limited for 50 devices

Pie - Gif - Vew - Limited for 50 devices

Pie - Gif - Vew - Limited for 50 devices

Pie - Gif - Vew - Limited for 50 devices

Pie - Gif - Vew - Limited for 50 devices

Pie - Gif - Vew - Limited for 50 devices

Pie - Gif - Vew - Limited for 50 devices

Pie - Gif - Vew - Limited for 50 devices

Pie - Gif - Vew - Limited for 50 devices

Pie - Gif - Vew - Limited for 50 devices

Pie - Gif - Vew - Limited for 50 devices

Pie - Gif - Vew - Limited for 50 devices

Pie - Gif - Vew - Limited for 50 devices

Pie - Gif - Vew - Limited for 50 devices

Pie - Gif - Vew - Limited for 50 devices

Pie - Gif - Vew - Limited for 50 devices

Pie - Gif - Vew - Limited for 50 devices

Pie - Gif - Vew - Limited for 50 devices

Pie - Gif - Vew - Limited for 50 devices

Pie - Gif - Vew - Limited for 50 devices

Pie - Gif - Vew - Limited for 50 devices

Pie - Gif - Vew - Limited for 50 devices

Pie - Gif - Vew - Limited for 50 devices

Pie - Gif - Vew - Limited for 50 devices

Pie - Gif - Vew - Limited for 50 devices

Pie - Gif - Vew - Limited for 50 devices

Pie - Gif - Vew - Limited for 50 devices

Pie - Gif - Vew - Limited for 50 devices

Pie - Gif - Vew - Limited for 50 devices

Pie - Gif - Vew - Limited for 50 devices

Pie - Gif - Vew - Limited for 50 devices

Pie - Gif - Vew - Limited for 50 devices

Pie - Gif - Vew - Limited for 50 devices

Pie - Gif - Vew - Limited for 50 devices

Pie - Gif - Vew - Limited for 50 devices

Pie - Gif - Vew - Limited for 50 devices

Pie - Gif - Vew - Limited for 50 devices

Pie - Gif - Vew - Limited for 50 devices

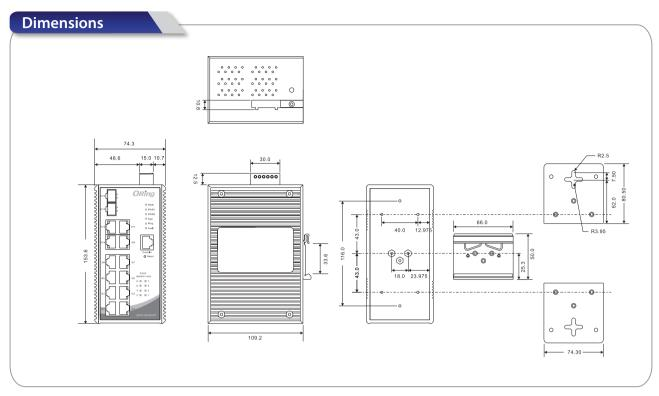
Pie - Gif - Vew - Limited for 50

Topology View

## **PoE Pin Definition**

10/100Base-T(X) P.S.E. RJ-45 Port		
RJ-45 Pin Definition		
Pin No.	Description	
#1	TD+ with PoE Power input +	
#2	TD- with PoE Power input +	
#3	RD+ with PoE Power input -	
#6	RD- with PoE Power input -	

1000Base-T P.S.E. RJ-45 Port			
	RJ-45 Pin Definition		
Pin No.	Description		
#1	BI_DA+ with PoE Power input +		
#2	BI_DA- with PoE Power input +		
#3	BI_DB+ with PoE Power input -		
#4	BI_DC+		
#5	BI_DC-		
#6	BI_DB- with PoE Power input -		
#7	BI_DD+		
#8	BI_DD-		



(Unit=mm)

# Specifications

ORing Switch Model	IGPS-9842GTP	IGPS-9842GTP-24V
Physical Ports		
10/100/1000Base-T(X) with P.S.E. ports in RJ45 Auto MDI/MDIX	8 (P.S.E. with	IEEE 802.3at)
10/100/1000Base-T(X) in RJ45 Auto MDI/MDIX	4	
100/1000Base-X with SFP port	2	!
Technology		
Ethernet Standards	IEEE 802.3 for 10Base-T IEEE 802.3u for 100Base-TX and 100Base-FX IEEE 802.3ab for 100Base-T IEEE 802.3r for 1000Base-X IEEE 802.3x for 1000Base-X IEEE 802.3x for Flow control IEEE 802.3ad for LACP (Link Aggregation Control Protocol ) IEEE 802.1p for COS (Class of Service) IEEE 802.1Q for VLAN Tagging IEEE 802.1W for RSTP (Rapid Spanning Tree Protocol) IEEE 802.1x for MSTP (Multiple Spanning Tree Protocol) IEEE 802.1x for Authentication IEEE 802.1AB for LLDP (Link Layer Discovery Protocol) IEEE 802.3at PoE specification (up to 30 Watts per port for P.S.	E.)
MAC Table	8192 MAC addresses	
Priority Queues	8	
Processing	Store-and-Forward	
Switch Properties	Switching latency: 7 µs Switching bandwidth: 28Gbps Max. Number of Available VLANs: 256 IGMP multicast groups: 128 for each VLAN Port rate limiting: User Define	

Jumbo frame	Up to 9.6K Bytes		
Junio manic	Device Binding security feature		
Security Features	Enable/disable ports, MAC based port security Port based network access control (802.1x) VLAN (802.1Q.) to segregate and secure network traffic Radius centralized password management SNMPv3 encrypted authentication and access security Https / SSH enhance network security		
Software Features	STP/RSTP/MSTP (IEEE 802.1D/w/s) Redundant Ring (O-Ring) with recovery time less than 30ms over 250 units TOS/Diffserv supported Quality of Service (802.1p) for real-time traffic VLAN (802.1Q) with VLAN tagging IGMP Snooping IP-based bandwidth management Application-based QoS management DOS/DDOS auto prevention Port configuration, status, statistics, monitoring, security DHCP Server/Client/Relay SMTP Client Modbus TCP		
Network Redundancy	O-Ring Open-Ring O-Chain MRP MSTP (RSTP/STP compatible)		
RS-232 Serial Console Port	RS-232 in RJ45 connector with console cable. 115200bps, 8, N, 1 (support backup unit)		
LED Indicators			
Power Indicator (PWR)	Green: Power LED x 3		
PoE Indicator	Green: PoE LED x 8		
Ring Master Indicator (R.M.)	Green: Indicates that the system is operating in O-Ring Master mode		
O-Ring Indicator (Ring)	Green : Indicates that the system operating in O-Ring mode Green Blinking : Indicates that the Ring is broken.		
Fault Indicator (Fault)	Amber : Indicate unexpected event occurred		
10/100/1000Base-T(X) P.S.E. RJ45 Port Indicator (P1 ~ P8)	Dual color LED : Green for 1000Mbps Link/Act indicator. Amber for 10/100Mbps Link/Act indicator		
10/100/1000Base-T(X) RJ45 Port Indicator (P9 ~ P12)	Green LED for Link/Act indicator.  Dual color LED for speed indicator ~ Green (1000Mbps) / Amber (100Mbps) / Off-light (10Mbps)		
100/1000Base-X SFP Port Indicator	Green for port Link/Act.		
Fault contact			
Relay	Relay output to carry capacity of 1A at 24VDC		
Power			
Redundant Input power	Dual DC inputs. 50 ~ 57VDC on 6-pin terminal block	Dual DC inputs. 12 ~ 57VDC on 6-pin terminal block	
PoE Power Output	50 ~ 57VDC : total power budget is 240Watts with maximum 30Watts per port	12 ~ 24VDC: total power budget is 60Watts with maximum 30Watts per port. 24 ~ 57VDC: total power budget is 120Watts with maximum 30Watts per port	
Power Consumption (Typ.)	13.2 Watts (PoE loading not included)		
Overload Current Protection	Present		
Reverse polarity protection	NOT Present		
Physical Characteristics			
Enclosure	IP-30		
Dimensions (W x D x H)	74.3 (W) x 109.2 (D) x 153.6 (H)mm (2.93 x 4.3 x 6.05 inch)		
Weight (g)	1270 g		
Environmental			
Environmental Storage Temperature	-40 to 85°C (-40 to 185°F)		
	-40 to 85°C (-40 to 185°F) -40 to 70°C (-40 to 158°F)		

Regulatory Approvals	
EMI	FCC Part 15, CISPR (EN55022) class A, EN50155 (EN50121-3-2, EN55011, EN50121-4)
EMS	EN61000-4-2 (ESD), EN61000-4-3 (RS), EN61000-4-4 (EFT), EN61000-4-5 (Surge), EN61000-4-6 (CS), EN61000-4-8, EN61000-4-11
Shock	IEC60068-2-27
Free Fall	IEC60068-2-32
Vibration	IEC60068-2-6
Safety	EN60950-1
MTBF (Hours) (MIL-HDBK-217F2, GB, GC, 25°C)	311,532
Warranty	5 years

# **Ordering Information**



Code Definition	10/100/1000Base-T(X) P.S.E. Port Number	10/100/1000Base-T(X) Port Number	100/1000Base-(F)X SFP Port Number	Additional Port Type
Option	- <b>8:</b> 8 ports	- <b>4:</b> 4 ports	<b>-2</b> : 2 ports	<b>-GTP</b> : Gigabit copper and SFP ports

	Model Name	Description
Available Model	IGPS-9842GTP	Industrial 14-port managed Gigabit PoE Ethernet switch with 8x10/100/1000Base-T(X) P.S.E. and 4x10/100/1000Base-T(X) and 2x100/1000Base-X, SFP socket
	IGPS-9842GTP-24V	Industrial 14-port managed Gigabit PoE Ethernet switch with 8x10/100/1000Base-T(X) P.S.E. and 4x10/100/1000Base-T(X) and 2x100/1000Base-X, SFP socket, 24VDC power inputs

## **Packing List**

- IGPS-9842GTP/-24V DIN-Rail Kit Wall-mount Kit

- Console Cable
- ORing Tool CDQuick Installation Guide

### **Optional Accessories** (Can be purchased separately)

- Open-Vision M500, Powerful Network Management Windows Utility Suite, 500 IP device
   SFP100 series : 100Mbps SFP optical transceiver
   SFP1G series, 1Gbps SFP optical transceiver
   DR-45 series : 45 Watts DIN-Rail power supply

- DR-75 series: 75 Watts DIN-Rail power supply
   DR-120 series: 120 Watts DIN-Rail power supply